

Developing the County's Local Nature Recovery Strategy

# Pressures and Priorities Workshop

10.30am - Welcome and introductions from Chair

10.40am - Introduction to Making Space for Nature

10.50am - Introduction to first workshop session

11.00am - Pressures for Kent and Medway's nature

12.00pm - Feedback

12.30pm - Lunch, networking & view project outputs

1.30pm - Introduction to second workshop session

2.30pm - Feedback

3.00pm - Next steps

3.15pm - Workshop close









All photos © Jim Higham

### What are Local Nature Recovery Strategies?













Legal requirement - Environment Act 2021.

48 across England – no gaps or overlaps. Led by regulations and statutory guidance, a developed with Defra grant.

Landscape-scale.

Locally developed by appointed Responsible Authority. Collaboratively developed.

for Nature

in Kent and Medway

Will agree the local priorities and associated actions for nature recovery and wider environmental benefits, that collectively will deliver a nature recovery network for England, ending the decline of nature and supporting its recovery.

Making Space

### Making Space for Nature in Kent and Medway

- Spatially framed strategy for nature focussing action to where its most needed and/or where it will deliver the greatest benefits.
- Framework for joined-up action, developed with those that will be instrumental in its delivery.
- Set of agreed priorities for nature recovery, with measures to deliver.
- Shared vision for nature recovery and the use of naturebased solutions in Kent and Medway.
- Ambitious but realistic and deliverable plan, linked to supporting mechanisms and finance.





#### How will the LNRS deliver nature recovery?



Local Plan making



Biodiversity Net Gain



ELMS



Other grants and investment



Nature based solutions



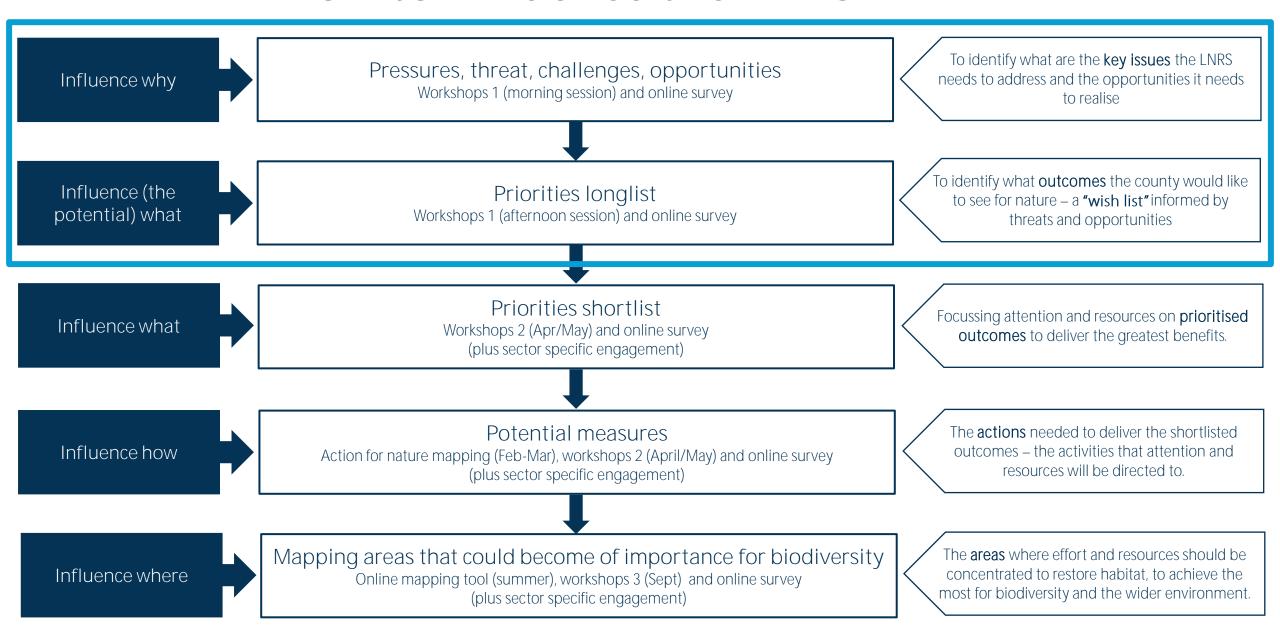
Collaborative framework



County-wide, mapped framework

- ✓ Action and investment directed to areas of greatest need and benefit.
  - ✓ Losses and impacts directed away from most valuable assets.

#### How to influence the LNRS





Any questions?



### Aims of pressures and priorities workshop



• Establish the foundations of our partnership approach and develop the relationships that will enable this.



• Give you the opportunity to be part of the LNRS development from the outset.



• Identify the pressures, threats and challenges that the LNRS will be addressing.



• Identify all the outcomes for nature the county wants to see – where stakeholders want to get to in terms of Kent's nature.



 Provide the opportunity for you to view and input to other developing aspects of the project.

Making Space

# Why are we developing an LNRS.... identifying why it is needed.

- What are the key issues that the LNRS needs to consider when setting its priorities for nature?
- What are the current, and future, pressures, threats and challenges?





# What might our priorities include....what outcomes do we want to see?

- Create a "wish list" of outcomes for Kent and Medway's nature.
- Informed by the pressures.





### Morning session – identifying pressures

- By understanding the pressures for the county's natural areas and species, we can better determine what the strategy needs to be addressing through its priorities and potential measures.
- The pressures will be an important part of the priorities shortlisting process any proposed priority must address a local pressure.





### What is a pressure? A pressure can be expressed as -

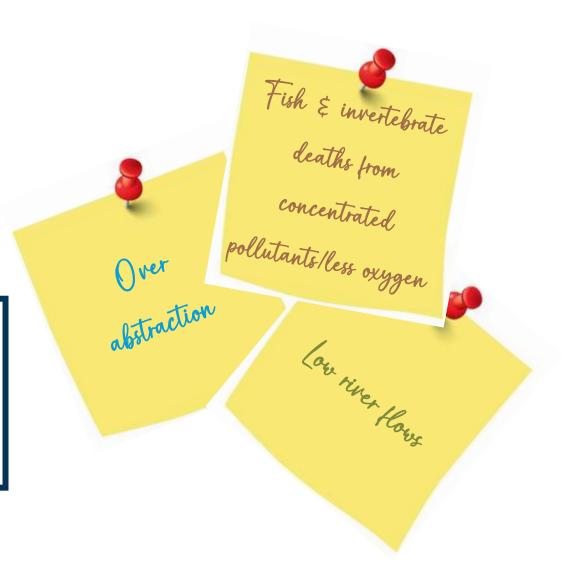
Driver	The broad influence or cause	For example, an above average population growth	Likely to not be something the LNRS can address but still needs to be recorded.
Impact	The effect that the influence has.	For example, increasing demand for development	Limited scope for LNRS to address but may be able to develop measures that mitigates or minimises.
Negative outcome	How the impact manifests itself in respect of nature.	Habitat fragmentation and loss of natural areas.	This is what the LNRS will be aiming to address.



### What pressures for Kent and Medway?

• Driver (influence)

- Impact (effect)
- Negative outcome (result on nature)





### Other thoughts on pressures

- Are there pressures unique, or especially relevant, to Kent and Medway?
- Are there any pressures which, if not addressed nationally, will restrict the success of nature recovery at the local level (and therefore the LNRS) – or any other dependencies?





### Morning session – your tasks!

- 1. Firstly, please try to sit on tables without your colleagues.
- 2. Identify pressures for nature in Kent and Medway.
- 3. Define pressures to an impact or negative outcome.
- 4. Identify pressures unique, or especially relevant, to Kent and Medway for group feedback.
- 5. Over lunch note pressures (and other dependencies) which, if not addressed nationally, will restrict the success of nature recovery at the local level.

Driver - the broad influence or cause


Impact - the effect that
the influence has.

Negative outcome - how the impact manifests itself in respect of nature.



### Afternoon session – identifying potential priorities (outcomes)

- The outcomes identified by the workshops will create a longlist from which the LNRS priorities will selected.
- The LNRS priorities will be the focus for action in Kent and Medway.





### What is a priority?

- A priority for nature recovery what the county thinks we should focus on to deliver nature recovery in Kent & Medway.
- Easier to think at this stage as what outcomes you would like to see for nature – where you want to get to in terms of our habitats and species.





### What is a priority?

- Must focus on habitats or species additional benefits can be associated but should not be the priority.
- Any outcomes that do not relate to habitats or species, should still be recorded but should be parked to be considered at a later stage.
- Not looking at delivery outcome should be a what, not a how.
- Should not be location specific (although can note if particularly critical for a broad area).





### Afternoon session - your tasks!

- 1. Firstly, please try to sit on tables without your colleagues.
- 2. Identify the outcomes you'd like to see for Kent and Medway's nature.
- 3. Relate them to a habitats or species.
- 4. If not related to a habitat or species, park outcome.
- 5. Agree as a group the top two or three outcomes for group feedback.

Outcome should be habitat or species focussed. Outcome should be the what, not the how. Outcome should not be location specific.



#### Using workshop outcomes - pressures



 Workshop report collating all pressures and priorities/outcomes – published on website and promoted with stakeholders.



- Pressures to be collated and analysed.
- To consider LNRS role in addressing the pressure:
  - Manage directly stop, prevent or avoid pressure or threat.
  - Influence minimise the impact of the pressure or threat.
  - Mitigate counter or enable adaption to the impact of the pressure or threat.
  - Out of scope cannot address pressure (but may be pressure that could affect delivery of LNRS).

Making Space



 Pressures will play important role in informing priorities shortlisting process.

#### Using workshop outcomes - priorities



- Priorities to be sifted to remove any that sit outside of scope of LNRS:
  - priority does not contribute to national environmental objectives.
  - priority does not address a pressure identified for the strategy area.
  - priority relates to a co-benefit rather than habitat or species (e.g. specific access priority)
  - priority relates to specific site/location/area
  - priority cannot be delivered by LNRS (e.g. stop water pollution)



 Remaining priorities in long list to be combined where possible to create a shorter, more condensed long-list.



• Priorities to be refined using shortlisting assessment.



Priorities shortlisting report to be produced and published.



• Priorities shortlist will be focus for next set of workshops.



#### To do list

- Have a look at the priorities shortlisting assessment process will be online and open for comments from 5<sup>th</sup> to 23<sup>rd</sup> February.
- Input any "action for nature" into the online mapping tool by end of March.
- Register for the May priorities and potential measures workshops when dates are released.
- Help promote the project to partners, colleagues, peers and friends check us out on Facebook, Instagram and LinkedIn and share our posts.